# Organization & Environment

# Weak Ties, Labor Migration, and Environmental Impacts : Toward a Sociology of Sustainability

Xiaodong Chen, Kenneth A. Frank, Thomas Dietz and Jianguo Liu Organization Environment 2012 25: 3 originally published online 20 February 2012 DOI: 10.1177/1086026611436216

> The online version of this article can be found at: http://oae.sagepub.com/content/25/1/3

> > Published by: **SAGE** http://www.sagepublications.com

Additional services and information for Organization & Environment can be found at:

Email Alerts: http://oae.sagepub.com/cgi/alerts

Subscriptions: http://oae.sagepub.com/subscriptions

Reprints: http://www.sagepub.com/journalsReprints.nav

Permissions: http://www.sagepub.com/journalsPermissions.nav

Citations: http://oae.sagepub.com/content/25/1/3.refs.html

>> Version of Record - Apr 29, 2012

OnlineFirst Version of Record - Feb 20, 2012

What is This?

# Weak Ties, Labor Migration, and Environmental Impacts: Toward a Sociology of Sustainability

Organization & Environment 25(1) 3–24 © The Author(s) 2012 Reprints and permission: sagepub.com/journalsPermissions.nav DOI: 10.1177/1086026611436216 http://oae.sagepub.com



Xiaodong Chen<sup>1</sup>, Kenneth A. Frank<sup>2</sup>, Thomas Dietz<sup>2</sup>, and Jianguo Liu<sup>2</sup>

#### Abstract

Debate about the substitutability of manufactured, natural, human, and social capital is at the heart of sustainability theory. Sociology can contribute to this debate by examining the processes and mechanisms by which one form of capital is substituted for another. The authors examine the substitution among different forms of capitals at China's Wolong Nature Reserve, where the consumption of an important aspect of natural capital, fuelwood, has serious consequences for the environment. The authors found that weak social ties to people in urban settings significantly increased rural–urban labor migration. Following the chain of capital substitutions, labor migration then significantly reduced fuelwood consumption. These findings indicate policies that facilitate the development of social capital between people in Wolong and people in urban areas could substantially reduce the consumption of local natural capital. Mechanisms by which different forms of capital are substituted for one another should be considered in improving global sustainability.

#### Keywords

China, energy, environmental impacts, labor migration, natural capital, propensity score, social capital, substitution, sustainability

#### Introduction

At least since the Bruntland Commission (World Commission on Environment and Development, 1987), international policy has been concerned with the practices that affect sustainability (see also International Union for the Conservation of Nature, 1980; Rockwood, Stewart, & Dietz, 2008; U.S. National Research Council, 1999). Sustainability also has spurred a vibrant literature in resource, environmental, development, and ecological economics with some contributions from political science and philosophy (C. D. Becker & Ostrom, 1995; Bowen & Zapata, 2009; Clark & Dickson, 2003; Henry, 2009; Kates et al., 2001; Norton, 2005). However, we cannot point to a sociological approach to sustainability. The challenge for sociology is to develop an

**Corresponding Author:** Xiaodong Chen, Department of Geography, University of North Carolina at Chapel Hill, Saunders Hall, Campus Box 3220, Chapel Hill, NC 27599, USA Email: chenxd@email.unc.edu

<sup>&</sup>lt;sup>1</sup>University of North Carolina at Chapel Hill, Chapel Hill, NC, USA <sup>2</sup>Michigan State University, East Lansing, MI, USA

approach that embraces the study of coupled human and natural systems (Liu et al., 2007), while bringing the benefits of traditional sociological concerns to bear.<sup>1</sup>

Although the term sustainability is often deployed in vague ways (Blühdorn, 2007; Blühdorn & Welsh, 2007), the core debate in sustainability theory is over whether or not, or the degree to which, "natural capital," defined as the goods and services humans derive from ecosystems (Costanza et al., 1997; Daily et al., 2000), can be replaced by "manufactured capital,"<sup>2</sup> in the form of increased affluence. Neoclassical economic theory suggests that the factors of production-land (natural resources/natural capital), manufactured capital, and labor-can be substituted for one another to a substantial degree (Hubacek & van den Bergh, 2006). The critique from ecological economics argues that substitution of manufactured and human capital for natural capital is limited (Daly & Cobb, 1989; Dasgupta, 2010). Under the assumption of substantial substitutability, the goal of sustainable development is to insure that future generations will have at least as much total capital available to them as current generations and thus be at least as able to generate well-being from capital.<sup>3</sup> This is termed weak sustainability (S. Dietz & Neumayer, 2007; Neumayer, 2010; Solow, 1993). In contrast, strong sustainability assumes limited substitution across forms of capital in the production of well-being, so each capital account must be maintained into the future, not merely their sum. The initial debate focused on natural and manufactured capital but has been expanded to include human capital (e.g., education, skills; Arrow et al., 2004).

This debate about capital substitution provides a natural entry point for sociology. Starting in the 1990s, the argument was made that the set of capitals to be considered should be expanded to include social capital (Bebbington, 1999; T. Dietz, Rosa, & York, 2009; Serageldin & Steer, 1994).<sup>4</sup> Sociology can contribute to this discussion because the substitution of one form of capital for another is not a mechanical or automatic process but an active one (Bourdieu, 1986) that often involves use of social capital, defined as the resources people access through social relations/ties (Lin, 2001; Portes, 1998). For example, rather than merely apply for a job to sell labor, one might use a friend to secure a job and then repay the friend with part of one's earnings, goods, or some other nonmonetary form of compensation. These transactions are not direct exchange, may involve an element of delay, and depend to a substantial degree on trust (Coleman, 1990). Therefore, a sociology of sustainability, in tracing the processes of capital substitution, examines how individuals, households, and more aggregate actors develop strategies to use capital and face constraints in realizing those strategies.<sup>5</sup> This contrasts with much of the current literature on sustainability, where there is substantial debate about the degree of substitutability (the strong vs. weak sustainability debate) but little attention to the process by which one form of capital is used to generate another. In the present article, we study this process of transforming natural, manufactured, human, and social capital by tracing a causal chain of substitution among different forms of capital.

#### Sustainability in a Transforming Economy

We apply our analysis of the substitution of capital to decisions ultimately affecting household energy use in Wolong Nature Reserve in the rapidly changing economy of China. The reserve is a source of natural capital for its human inhabitants because they make extensive use of fuelwood for heating and cooking (Liu et al., 1999). But this practice has substantial adverse effects on the local ecosystem and especially on the habitat of giant pandas (An, Linderman, Qi, Shortridge, & Liu, 2005). Electricity is available locally and can displace fuelwood use, but there are few opportunities in this very rural area to obtain enough income to use electricity (An et al., 2002), so a direct substitution of income for natural capital is not feasible for most households. However, the households in the reserve also possess human and social capital and can use those resources as a basis for labor migration and wage income. This leads to the possibility of what we term *chain substitution*. Local residents may be able to deploy social capital to obtain jobs that allow a return to income from their human capital and to use the income in order to modify their use of natural capital.

Although access to markets in which to sell labor can be taken as given for most individuals in an advanced capitalist economy, access to labor markets that allow human capital to generate income can be problematic in economies in transition.<sup>6</sup> Without institutions and infrastructure for banking, insurance, or transportation, workers in transforming economies cannot simply present themselves for work in a nearby factory or retail establishment. They must find the job opportunities, get transportation to the worksite, and in many cases be willing to temporarily relocate. Many of these actions require social capital. Informal social relations can provide information about jobs, provide transportation to jobs, and act as a third-party guarantor of commitment to jobs (Fernandez, Castilla, & Moore, 2000). This suggests a chain substitution of capitals and in particular the use of social capital to gain employment and thus income (Granovetter, 1973).

#### Environmental Change in Contemporary China

China provides an important context in which to explore these ideas. A number of recent analyses document the impact of human behavior on the environment in China (Economy, 2004; Liu & Diamond, 2005; Liu & Raven, 2010; Liu, 2010). Although problems of industrialization, such as air and water pollution, are the most visible, local communities are placing serious strains on several critical habitats. For instance, the use of wood for cooking and heating can have substantial impact on local environment, such as in our study site, Wolong Nature Reserve, which was created to protect the world-famous endangered giant pandas (Liu et al., 2001). Unlike many nature reserves in Western countries, a substantial rural population (approximately 4,500 in 2004) inhabits two townships, Wolong and Gengda, in the reserve (Figure 1). More than 95% of the inhabitants are farmers living in isolated farmsteads. Their traditional livelihood depends heavily on natural capital and includes farming, fuelwood collection, and livestock breeding (An et al., 2001; Bearer et al., 2008; He et al., 2009). Fuelwood collection has been demonstrated to have an especially pronounced impact on panda habitat because the amount of fuelwood collected by inhabitants is very substantial, with a mean of over 6,000 kg per household per year, resulting in the removal of forest canopy that provides shelter and cover for pandas (An et al., 2005). Forests occupied 42.7% of the entire reserve  $(2,000 \text{ km}^2)$  when it was established in 1975 and only occupied 36.3% of the reserve by 2001 (Viña et al., 2007). As a result, the panda habitat has suffered from serious degradation (Liu et al., 2001).

The inhabitants of the reserve have an alternative to obtaining energy from wood. Due to China's recent investment in hydroelectric power, electricity has become more available and more reliable. In fact, all households in the reserve have access to electricity. In our interviews, the residents of the reserve indicated they preferred electricity to fuelwood because it is more convenient, is cleaner, and requires less labor for gathering.<sup>7</sup> In contrast to electricity, fuelwood is free except for the labor required for extraction.<sup>8</sup> However, the cost of electricity has increased recently, in large part to offset the large government investments in producing electricity. Thus the primary obstacle to the use of electricity is economic, and a key factor in improving economic status is off-farm employment (Chen et al., 2009). So local residents have potential to substitute income for the use of natural capital, and would prefer to do so, but their ability to use human capital as labor to generate income locally is limited.

Wolong Nature Reserve is just beginning to be affected by the move toward a market economy and the urbanization forces that have affected the rest of China since the 1990s (Chen et al., 2011). However, some inhabitants now complement their traditional economic activities based

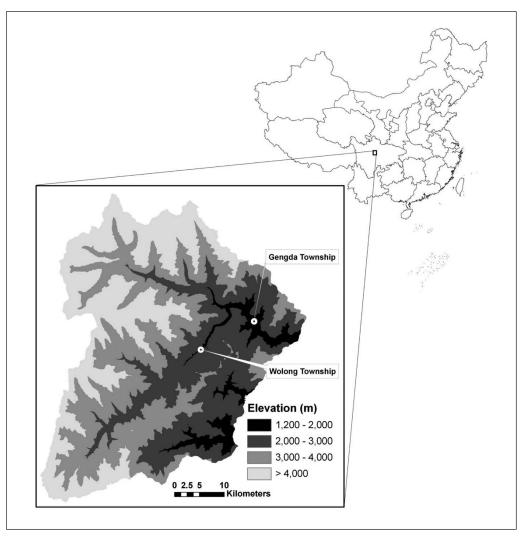


Figure 1. Location and elevation of Wolong Nature Reserve in China

on the use of natural capital by working in urban settings through temporary rural–urban labor migration. Previous research on labor migration has suggested that the remittances from migrants may substantially improve the income of their rural households (Airola, 2007; Koc & Onan, 2004).

In the reserve, labor migration may have substantial impacts on the local ecosystem in several ways. First, remittances from labor migrants may be used to shift rural energy consumption from fuelwood to electricity. As de Sherbinin et al. (2008) have noted, "The empirical research on remittances and the environment is sparse." Second, labor migrants may also contribute to rural household economy through sending materials (e.g., food, clothes, and electronic appliances) back home, which may free up income for purchasing electricity. Third, the reduction of the local human population due to labor migration may reduce energy needs (both fuelwood and electricity) of rural households (An et al., 2005). Fourth, labor migration may reduce the labor supply for collecting fuelwood (Rudel & Roper, 1997; Tole, 1998). Thus, the relationships among labor migration, fuelwood consumption, and electricity consumption may be complex.<sup>9</sup>

#### Labor Migration Patterns in China

For the most part, the labor migrants of the reserve do not migrate to urban areas to settle permanently. Instead, they seek temporary employment in urban settings and return to their home villages whenever needed (e.g., in planting or harvesting seasons). In this sense, they take advantage of the rapid economic development in China by seeking temporary jobs but are not permanent urban residents in the larger urbanization process. Such temporary migration is very common in China as well as many other parts of the world (Korinek, Entwisle, & Jampaklay, 2005; United Nations, 2004). In the case of Wolong Nature Reserve, in 2004, 162 people worked in cities through temporary labor migration. Although the proportion of labor migrants is small (accounting for about 6.0% of eligible laborers in the reserve), it is substantial compared with many other rural areas in China (Li & Zahniser, 2002) and is increasing rapidly (Liu Mingchong, personal communication, 2005).

The determinants of labor migration and the relationship of such labor migration to macropolitical and economic changes have been carefully studied in contemporary China (Fan, 2003; Goldstein, White, & Goldstein, 1997; Li & Zahniser, 2002; Liang, 2001; Yang, 2000). The standard model of labor migration examines how households use human capital (e.g., age, education, and gender) to generate income via labor migration (Angrist & Evans, 1998; G. S. Becker, 1985; De Jong, 2000). Yet few studies have explored the impact of social capital in the context of Chinese internal migration (Zhang & Li, 2003).

It is well known that social capital may affect migration decisions (Hugo, 1998; Massey, 1990; Palloni, Massey, Ceballos, Espinosa, & Spittel, 2001) and facilitate migration processes (e.g., help migrants settle down and become familiar with places of destination) so that costs and risks of migration may be mitigated (Korinek et al., 2005). Social capital is also important for accessing employment information and influence (i.e., influential persons in particular labor subsectors; Bian, 1997; Granovetter, 1995; Lin, Ensel, & Vaughn, 1981; Yakubovich, 2005). When characterizing social capital, it is important to differentiate the strength of social ties, as ties with different strengths may have different roles in facilitating labor migration. For instance, relatives may be perceived as stronger ties than friends, whereas friends may be perceived as stronger ties than friends, whereas friends may be more reliable in facilitating migration processes such as transportation and settlement, whereas weak social ties may expand information about employment opportunities (Massey & Espinosa, 1997; Wilson, 1998). Moreover, weak ties may provide direct access to influence, whereas strong ties are usually indirectly associated with influence (Bian, 1997; Granovetter, 1995; Granovetter, 1995).

Granovetter (1973, 1995) explained how ties, in particular weak ties, might affect employment seeking. His arguments are very salient for the reserve located in a mountainous rural area far from any urban areas (>100 km), which makes communication between the reserve and the outside difficult. Without any government institutions or other formal organizations providing employment information, social capital is an important source of such information. Without social capital it may be very difficult for a household to use human capital to generate income.

To understand the environmental impact of labor migration in the reserve, we must retrace a causal chain of substitution that starts with the use of fuelwood, from there to the economic and demographic impacts of labor migration, and finally from labor migration to the social capital that facilitates such migration. Our model is summarized in Figure 2. Building on the classic effects of social ties on labor outcomes, our first hypothesis is that access to social capital, especially weak social ties, facilitates labor migration. The second hypothesis is that labor migration reduces household fuelwood consumption, as income is substituted for the use of natural capital. Thus, the resources individuals access through social relations indirectly affect fuelwood consumption. Our

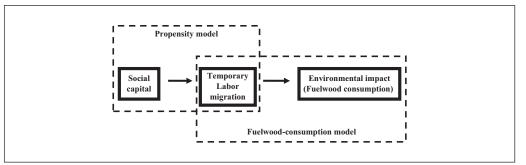


Figure 2. The effect of social capital on the environment as mediated by labor migration

analysis elucidates the links between social relations, labor migration, and fuelwood consumption and thus shows the processes by which one form of capital is substituted for another.

#### **Materials and Method**

Our in-person interviews were conducted from May to August 2005 in the Wolong Nature Reserve. From the government's household registration list containing 1,156 households in all the groups in the reserve (in rural China, groups are nested within villages within townships), households with temporary labor migrants were identified by group heads (farmers who are elected by their group members to coordinate some group affairs such as recruiting laborers for group infrastructure work). There were 138 households with temporary labor migrants in 2004. No eligible respondent in 7 of these households could be reached within five revisits and data from two households were not complete, which resulted in 129 households corresponding to 152 labor migrants. For the purpose of comparison, we also interviewed 215 households out of 223 households with labor migrants. We chose household heads or the spouses of household heads as interviewees because they are usually the decision makers on household affairs and know the most about other household members' circumstances (e.g., employment and income). Our over-all response rate for interviews was 95%.

We collected sociodemographic information on individual members and economic, social ties, and fuelwood consumption data for households. We asked the average amount (weight) of daily fuelwood consumption in the previous year for both the winter season when more fuelwood is needed and the summer season when less fuelwood is needed. Household fuelwood consumption was therefore measured as a summation of daily consumption across the year. As noted above, previous studies in this reserve have identified fuelwood collection as one of the main reasons for the degradation in the local ecosystem (An et al., 2005; Liu et al., 2001).

In households without labor migrants, we asked respondents about their social ties with people who were living or working (including temporary migrants) in cities outside the reserve. Since labor migration could lead to social ties, in households with labor migrants, we asked respondents to recall their social ties before migration. Previous research on job searching suggests that relatives are usually perceived as stronger ties than friends and friends as stronger ties than acquaintances (Bian, 1997; Granovetter, 1995). To capture these differences, we considered social ties with relatives as strong ties, with acquaintances as weak ties, and with friends as ties of moderate strength. We also asked if each type of their tie included people holding leadership positions. Our measures of social ties in households with labor migrants are retrospective to their premigration social network. Although accurate recall of social ties is difficult (Bernard, Killworth, Kronenfeld, & Sailer, 1984; Marsden, 1990), people tend to remember and report social ties with whom they have more interactions (Feld & Carter, 2002; Neyer, 1997) and hence are more important for activities such as labor migration. The biases in our measures from recall errors likely are comparable to those in other studies using retrospective data and are unlikely to obviate our results. We used dummy variables to denote the availability of various social ties because measures of network size tend to be biased in retrospective studies (Brewer, 2000). Wolong Nature Reserve is a relatively isolated area, where inhabitants do not have many ties to the outside, so dichotomous measures of social ties still capture most of the variation in social resources among households. In households with labor migrants, we asked how much remittance labor migrants sent back home.

#### Causal Inference

Because of self-selection into labor migration, the relationship between migration and fuelwood consumption may be confounded with other factors. In the absence of a randomized or natural experiment assigning people to migrate or not, any estimated effect of labor migration on an outcome may be spurious. This is reflected in the fundamental counterfactual question: "How much fuelwood would a household with labor migrants have consumed if the household member(s) had not temporarily worked outside of the reserve?" This question is counterfactual because we cannot observe the fuelwood consumption of households with labor migrants under the condition of no one working outside of the reserve. Neglect of this self-selection process can result in invalid inferences (Hirano & Imbens, 2002; Winship & Morgan, 1999).

We approximate counterfactual conditions using propensity score weighting (Hirano & Imbens, 2002; Morgan & Harding, 2006; Robins & Rotnitzky, 1995; Rosenbaum & Rubin, 1983). Propensity score techniques use the logic of comparing individuals in the treatment group (in our case, the treatment group is composed of the households with temporary labor migrants) to individuals in the control group (households without labor migrants) with a similar propensity score (likelihood of working outside). The logic of propensity scores is similar to that of matching cases for comparison but is much more effective. The propensity score is defined as (Rosenbaum & Rubin, 1983)

$$e(x) = \Pr(m = 1 \mid x), \tag{1}$$

where *m* is a dummy variable indicating treatment (i.e., 1 = if one or more members of a household were working outside the reserve, 0 = otherwise); e(x) is the propensity for receiving the treatment and can be estimated using a logistic regression model using covariates *x* (e.g., household level of human capital and economic conditions, geographical information, and social capital).

We use weights based on the propensity scores in estimating the average causal effect of labor migration on fuelwood consumption (Hirano & Imbens, 2002; Robins & Rotnitzky, 1995). The weights are defined by

$$\omega(m,x) = \frac{m}{e(x)} + \frac{1-m}{1-e(x)},$$
(2)

Therefore, a household with migrants is weighted by 1 / e(x) and a household without migrants is weighted by 1 / (1-e(x)). In other words, the lower the propensity of having migrants for those households with labor migrants, the greater weight they are given. Similarly, the higher the propensity of having migrants for those households without migrants, the more weight they are given. In this way, the estimation of the average causal effect focuses mainly on the strongest overlap in propensity, those with lower propensity in the treatment group, and those with higher propensity in the control group (Figure 3).

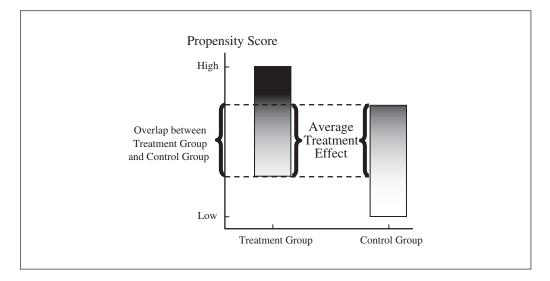


Figure 3. Overlap in propensity scores between treatment group and control group

The weighting in Equation (2) is informative for policy considerations because it reflects individual responses to incentives. If policies focus on changing incentives and resources for labor migration, then estimates of effects should focus on those most likely to respond to changes in policies: those who were employed outside the reserve but who had low propensity for doing so and, therefore, might not have become employed outside the reserve if there were fewer incentives for doing so; and those who were not employed outside the reserve but who had high propensity for doing so and therefore might respond to increases in incentives. Thus, the estimate using the weights in Equation (2) is referred to as the effect of the treatment for people at the margin of indifference (Heckman, 2005).

Propensity scores can also be used as a basis for matching or defining strata (Morgan & Harding, 2006; Rosenbaum & Rubin, 1983). We prefer the weighting approach because (a) the weighting scheme is relatively simple and intuitive; (b) estimates using the weights are easy to obtain (e.g., using weighted least squares) and can be implemented within the context of simple or more complex models; (c) because the estimand is a smooth function of the data (as in the weighted regression), bootstrapping techniques can be employed to calculate standard errors that reflect uncertainty in estimating the propensity; and (d) all subjects contribute to the analysis (though not equally, by definition). In fact, all matching estimators can be considered examples of weighting approaches (Morgan & Harding, 2006), but only Robins and Rotnitzky's (1995) approach that we use here has been proven to improve the efficiency of estimation (Hirano, Imbens, & Ridder, 2003).

Under some circumstances, separate causal effects for the migration group and the nonmigration group are of interest. To estimate the effect of labor migration for those households in which a member was working outside of the reserve, the following weights can be used:

$$\omega_{mi}(m,x) = m + (1-m)\frac{e(x)}{1-e(x)}.$$
(3)

Thus, those working outside of the reserve are weighted with a value of one, and members of the comparison group are given more weight if they have a higher propensity to migrate. As a complement, to estimate the effect of temporary labor migration for those households in which no one was working outside the reserve, the following weights can be used, here those households in which no one was working outside the reserve are assigned a weight of one, and those with labor migrants are given more weight if they have a lower propensity to migrate.

$$\omega_{nonmi}(m,x) = m \frac{1 - e(x)}{e(x)} + (1 - m).$$
(4)

#### Analytical Approach

We first model the propensity for labor migration as a function inter alia, of social ties. Then we estimate the effect of labor migration on fuelwood consumption. All laborers (912 people) from the 344 households that we interviewed are used in logistic regression models to estimate the propensity for labor migration. Based on past studies of labor migration in China (Fan, 2003; Goldstein et al., 1997; Li & Zahniser, 2002; Liang, 2001; Yang, 2000; Zhang & Li, 2003), we chose both individual-level and household-level factors as potential determinants of temporary labor migration. At the individual level, we chose gender, age, marital status, education level, number of children younger than 15 years of age, and availability of extended household member. At the household level, we chose amount of land, nonmigration income (measured by excluding migration income from total household income), number of laborers (18-60 years of age, people beyond this range usually do not work outside), and an indicator of township in which the household is located. We extend the model specifications suggested in the literature by adding social capital to these individual and household-level human capital and income and wealth factors.

The first model includes three dummy variables denoting the availability of relatives, friends, and acquaintances living or working in cities outside the reserve. In Models 2 through 4, we isolate effects of each particular tie as well as the extent to which the ties hold leadership positions. The fifth model controls for the availability of any of the three types of social ties and any ties to people holding leadership positions outside the reserve. We use the last model to calculate the propensity weights because it has the best fit. Moreover, because this model includes the primary factors predicting labor migration described in the literature as well as measures of social capital, we use it as a basis of causal inference in the absence of a randomized experiment (Shadish, Cook, & Campbell, 2002).

Next, we use the estimated propensities to migrate as weights in a standard regression of the effect of labor migration on fuelwood consumption. In addition to the migration status of house-holds (measured with an indicator of whether or not a member of the household had engaged in temporary labor migration in 2004), we control for household size, availability of senior members (people over 60 years), household income, amount of land, number of pigs the household had, and an indicator of the household's township as covariates in fuelwood consumption models. We hypothesize that there are effects of labor migration on fuelwood consumption beyond the direct economic returns from labor migration because migration reduces household labor for gathering fuelwood and decreases demand as a result of the absence of a household member. In addition, migrants may also send materials (e.g., food, clothes, and electronic appliances) home. To reflect the potential indirect effects of labor migration, total household income, as an alternative to nonmigration income, is accounted for in some fuelwood consumption models.

We use all working-age individuals (household members from 18 to 60 years of age) as units of analysis in estimating the propensity model because it is individuals who choose whether or not to work outside the reserve. Thus, there can be more than one observation per household for this step in our analysis. Since we also use some household predictors (e.g., amount of land

Independent Variables	Mean (SD)
Male (male = 1, female = 0)	0.520 (0.500)
Age (years)	36.034 (11.541)
Age squared	1431.492 (889.042)
Married (married = $1$ , single = $0$ )	0.791 (0.407)
Education (years)	5.998 (3.490)
Children (number of children aged $\leq$ 15 years)	0.867 (0.933)
Extended (1 if there is extended member in the household, 0 if no extended member in the household)	0.507 (0.500)
Migrant (1 if the individual is a labor migrant, 0 if the individual is not a labor migrant)	0.167 (0.373)

Table I.	Descriptive	Statistics of	f Individual	-Level Variables
----------	-------------	---------------	--------------	------------------

Note: *n* = 912.

owned by the household) in this model, we corrected for the lack of independence among members of the same household using Huber's variance correction (Wooldridge, 2002). We analyze fuelwood consumption at the *household* level because fuelwood is consumed by households. The highest propensity score of any individual in the household is assigned to the household in that few households had more than one labor migrant.

Like many other parameter estimation, there is uncertainty in the estimates of the propensity scores. In order to reduce the impact of the uncertainty on our fuelwood consumption models, we use case-based bootstrapping to calculate standard errors of the effects of labor migration on fuelwood consumption (Efron & Tibshirani, 1993). For each estimate of the propensity and fuelwood consumption models, we calculate standard errors from 500 bootstrap replicates that are then the basis for *t* ratios. We conducted all statistical analyses using SAS 9.1.3.

# Results

#### Data Summary

Our sample includes 129 households with labor migrants and 215 households without labor migrants. Summary statistics of individual-level variables are presented in Table 1. About 52% of 912 laborers were male with an average age of 36 years, and 79.1% of the laborers were married. The mean number of years of education was 6. On average, each of these laborers had less than one child under 15 years, and about half the laborers lived with extended household members such as parents or parents-in-law. Labor migrants accounted for 16.7% of 912 laborers.

At the household level, the mean household size was 4.7 people, while the mean number of laborers was 2.7 (Table 2). About one third of these households had senior members. The mean nonmigration income was 10,253 yuan,<sup>10</sup> and the mean total household income was 11,377 yuan. On average, each household owned 0.282 hectares of cropland and bred about three pigs, and about 60% of these households were located in the Gengda township. About half of the households had relatives working or living in urban areas, but less than half of these relatives held leadership positions (Table 2). Only about 19% and 24% of the households had friends and acquaintances working or living in urban areas, respectively, and few of these ties held leadership positions. More strong ties (i.e., relatives) were reported than weak ties (i.e., acquaintances), presumably because people tend to report social ties with whom they have more interactions (Feld & Carter, 2002; Neyer, 1997). By combining different types of social ties, 66.3% of the households had ties with people

Table 2. Descriptive Statistics	s of Household-Level Variables
---------------------------------	--------------------------------

Variables	Mean (SD)
Household size (number of people in the household)	4.663 (1.288)
Laborers (number of working-age people—18-60 years of age—in the household)	2.651 (1.061)
Senior $(1 = if$ there is senior member in the household, $0 = if$ no senior member in the household)	0.326 (0.469)
Nonmigration income (yuan)	10,253 (7,887)
Total household income (yuan)	11,377 (9,376)
Land (hectares)	0.282 (0.152)
Pigs (number of pigs the household breed)	2.881 (2.159)
Gengda (Gengda township = 1,Wolong township = 0)	0.599 (0.491)
Relative ( $I = if$ there is relative outside the reserve, $0 = if$ no such relative)	0.517 (0.500)
Relative leader ( $1 = if$ there is relative outside the reserve holding leadership position, $0 = if$ no such relative)	0.215 (0.412)
Friend $(1 = if there is friend outside the reserve, 0 = if no such friend)$	0.189 (0.392)
Friend leader ( $I = if$ there is friend outside the reserve holding leadership position, $0 = if$ no such friend)	0.061 (0.240)
Acquaintance $(1 = if there is acquaintance outside the reserve, 0 = if no such acquaintance)$	0.244 (0.430)
Acquaintance leader ( $I = if$ there is acquaintance outside the reserve holding leadership position, $0 = if$ no such acquaintance)	0.055 (0.229)
Tie ( $I = if$ there is any type of social tie outside the reserve, $0 = if$ no tie outside the reserve)	0.663 (0.473)
Tie leader (I = if there is any type of social tie outside the reserve holding leadership position, 0 if no such tie)	0.302 (0.460)
Migration ( $I = if$ there is labor migrant(s) in the household, $0 = if$ no labor migrant(s) in the household)	0.375 (0.485)
Fuelwood consumption (kg)	6,325 (4,499)

Note: *n* = 344.

holding leadership positions. The proportion of households with labor migration in the overall study area was 11.9%, but in our stratified sample 37.5% of households had labor migrants. On average, each household in our sample consume 6,325 kg of fuelwood.

# Determinants of Labor Migration

Models of the determinants of temporary labor migration are presented in Table 3. Model 1 shows that households with weak ties (i.e., acquaintances) were significantly ( $p \le .001$ ) more likely to have labor migrants than were other households—this form of social capital facilitates being able to use human capital to produce income. The effect of relatives, representing strong ties, is not statistically significant. These results are consistent with Granovetter's (1973, 1995) "the strength of weak ties" hypothesis. Holding all other factors constant, the availability of an acquaintance increases the odds of labor migration by 2.54, while the effects of the availability of relatives and friends on labor migration do not differ significantly from zero (see Model 1 in Table 3). When exploring different types of social ties separately controlling for demographic and economic factors as covariates (see Models 2-4), the availability of relatives and friends working or living in urban areas does not have significant ( $p \le .001$ ) positive effect on labor migration

els	
РоМ	
Migration	
Labor	
q	
Determinants	
ň	
Table	

			Coeffic	Coefficient (Adjusted SE) [Odds Ratios]	[so	
Characteristics	Independent Variables	Model I	Model 2	Model 3	Model 4	Model 5
Human capital and constraints	Male	I.029**** (0.222) [2.798]	I.037**** (0.214) [2.821]	I.034*** (0.217) [2.812]	I.044*** (0.223) [2.841]	I.035**** (0.222) [2.815]
	Age Age squared Education Married Children Fxrended	0.316*** (0.117) [1.372] -0.005*** (0.002) [0.995] 0.186**** (0.043) [1.204] -1.725*** (0.344) [0.178] 0.072 (0.182) [1.075] 0.314 (0.310) [1.369]	0.320 <sup>448</sup> (0.120) [1.377] -0.005 <sup>448</sup> (0.002) [0.995] 0.181 <sup>8464</sup> (0.040) [1.198] -1.540 <sup>8464</sup> (0.340) [0.214] 0.110 (0.184) [1.116] 0.417 (0.311) [1.517]	0.315** (0.121) [1.370] -0.005** (0.002) [0.995] 0.182*** (0.041) [1.200] -1.644*** (0.335) [0.193] 0.091 (0.184) [1.095] 0.316 (0.318) [1.377]	0.325** (0.118) [1.384] -0.005** (0.002) [0.995] 0.190*** (0.043) [1.209] -1.726*** (0.339) [0.178] 0.066 (0.182) [1.068] 0.287 (0.315) [1.337]	0.300* (0.121) [1.350] -0.005** (0.002) [0.995] 0.186*** (0.044) [1.204] -1.563*** (0.361) [0.210] 0.067 (0.187) [1.069] 0.346 (0.315) [1.413]
Household conditions	Laborers Land	0.359** (0.126) [1.432] -0.267 (0.870) [0.766]	0.336** (0.121) [1.399] -0.108 (0.816) [0.898]	0.325** (0.124) [1.384] 0.016 (0.863) [1.016]	0.348** (0.126) [1.416] -0.300 (0.826) [0.741]	0.327* (0.129) [1.387] -0.160 (0.859) [0.852]
	Nonmigration income Gengda		-0.069** (0.022) [0.933] 0.907*** (0.235) [2.477]	-0.065** (0.022) [0.937] 0.937*** (0.238) [2.552]	-0.079**** (0.024) [0.924] 0.793**** (0.238) [2.210]	-0.073**** (0.023) [0.930] 0.830*** (0.246) [2.293]
Social capital	Relative Relative leader Friend Acquaintance leader Tie Tie leader	0.197 (0.281) [1.217] 0.197 (0.281) [1.218] 0.930*** (0.244) [2.535]	-0.015 (0.263) [0.985] 0.560 (0.323) [1.751]	0.061 (0.333) [1.063] 0.710 (0.513) [2.034]	0.892 <sup>%%*</sup> (0.274) [2.440] 0.307 (0.384) [1.359]	0.795** (0.294) [2.214] 0.316 (0.269) [1.372]
Intercept Akaike information criterion		-8.003**** (1.959) 589.247	8.045 ****(1.958) 599.763	−7.848*** (1.991) 600.832	−8.009**** (1.956) 588.033	8.126**** (2.014) 587.629
Pseudo R <sup>2</sup>		.319	.304	.303	.319	.319

14

with a similar magnitude as that in Model 1. Moreover, the insignificance of ties holding leadership positions indicates that leadership ties were not more helpful than nonleadership ties. When different types of ties were combined as a single measure (Model 5; Akaike information criterion = 587.629, pseudo  $R^2 = .319$ ), the availability of social ties in cities outside of the reserve significantly ( $p \le .01$ ) increased people's odds of labor migration by 2.21, net of other factors. Thus, social capital is, as expected, very important in obtaining income from labor.

The effects of human capital and constraints and household conditions were similar across the five models (all estimates reported net of other factors). It is not surprising that human capital was very important. The odds that men would work outside the community were 2.82 times higher than the odds for women ( $p \le .001$ ), a result consistent with the norm in rural areas of China that men are usually expected to assume economic responsibility in the household. Both age and its quadratic term had significant ( $p \le .05$ ) effects on labor migration. The quadratic relationship between age and migration shows that the probability of migration increases until 30 years and then declines as age increases. Each additional year of education increases the odds of labor migration by a factor of 1.2 ( $p \le .001$ ). The odds of labor migration for married people is only about 0.21 times of that for unmarried people. No effects of extended household member(s) or the number of children under 15 years were detected.

As to household conditions, the number of laborers had a significant ( $p \le .05$ ) positive effect on labor migration with each additional household laborer increasing the odds of labor migration by 1.39 (Model 5 in Table 3). Amount of cropland of the household did not have a significant effect on labor migration. Nonmigration income had a significant ( $p \le .01$ ) negative effect on labor migration, decreasing the odds of labor migration by a factor of 0.93 with an increase in nonmigration income of 1,000 yuan. These effects are consistent with the fact that labor migration is a way of finding alternative opportunities for those who have the most limited opportunities in the reserve. Finally, residing in Gengda township had a significant ( $p \le .001$ ) positive effect on labor migration. The odds of labor migration for people in the Gengda township was 2.29 times that for people in the Wolong township. This reflects the fact that the Gengda township is geographically closer to urban areas outside the reserve so its inhabitants have access to more information and material exchanges with the outside than those living in the Wolong township. Our results of the determinants of temporary labor migration are consistent with many other empirical studies at regional or national levels in China (Fan, 2003; Goldstein et al., 1997; Li & Zahniser, 2002; Yang, 2000).

#### Estimation of the Effects of Labor Migration on Fuelwood Consumption

Estimates of the effect of labor migration on fuelwood consumption based on propensity weighting are presented in Table 4. Fuelwood consumption of households with labor migrants was significantly less than fuelwood consumption of households without migrants. When nonmigration income, together with other covariates (see the appendix for effects of covariates), was included in the model, households with migrants consume 1,827 kg less fuelwood (~28.9% of average annual household fuelwood consumption in the reserve) on average than those without migrants ( $p \le$ .001). The effect of labor migration without using propensity weights was estimated to be 1,647 kg ( $p \le .001$ ).

We also estimated the effects of labor migration separately for the migration groups and nonmigration groups using estimate-specific weights (see Equations 3 and 4). Labor migration had less effect on reducing fuelwood consumption for those households in the migration group (the third row in the first column of Table 4), while the effect is strongest for those in the nonmigration group (the fourth row in the first column of Table 4). Presumably, the difference is due to the differences in characteristics between these two groups. For example, a high propensity of labor

	Coefficient (	Bootstrap SE)
Models	Covariates Including Nonmigration Income	Covariates Including Total Household Income
GLM: Unweighted	<i>−</i> 1,647 <sup>****</sup> (467)	-1,262** (461)
GLM:Average effect of labor migration	−1,827 <sup>****</sup> (242)	−1,482**** (249)
GLM: Effect for migration group	-1,253*** (424)	-988* (409)
GLM: Effect for nonmigration group	-2,067**** (263)	−1,668*** (279)

 Table 4. Estimated Effect of Labor Migration on Fuelwood Consumption (kg) Using General Linear

 Models (GLMs)

Note: *n* = 344.

 $p \le .05$ .  $p \le .01$ .  $p \le .01$ , two-tailed tests.

migration may indicate that the household has more laborers, and a reduction of one laborer from a household that has many laborers may not affect as much the supply of labor for fuelwood collection as that from a household that has few laborers.

In addition to the direct economic contribution of labor migration, following the deforestation literature (An et al., 2005; Rudel & Roper, 1997; Tole, 1998) we also hypothesized indirect effects of labor migration on fuelwood consumption. To estimate these effects, nonmigration income was replaced with total household income with results reported in the second column of Table 4. In this model, the effect of labor migration is net of the income it contributes to the household. Labor migration still has significant negative effects on fuelwood consumption, although the magnitude of effects is smaller than that when nonmigration income was controlled for (first column of Table 4). This suggests that labor migration has both a direct effect may occur because migrant laborers send materials (e.g., food, clothes, and electronic appliances) home, and their absence may reduce both the need for fuel in the household and the labor available to gather fuelwood and may even affect the lifestyles of their household (e.g., using electric stoves and other appliances, which in turn may make electrical use routine for heating as well).

# Discussion

We have suggested that an appropriate sociological approach to sustainability is to consider the strategies individuals and households deploy to generate well-being from their income and wealth, access to natural capital, human capital in labor, and social capital. This approach is consistent with the existing sustainability literature that emphasizes problems of capital substitution (T. Dietz et al., 2009; T. Dietz, Rosa, & York, 2012; Knight & Rosa, 2011) and especially with the emerging empirical literature on the contribution of natural capital and other forms of capital to well-being. But it adds to those approaches to include the important sociological insight of the tension between agency, in the form of individual and household strategies, and structural constraints, in the form of limited access to some forms of capital (Flora & Flora, 2008).

In the Wolong Nature Reserve, the most crucial environmental threat is deforestation and the resultant degradation of panda habitat. Local residents use substantial amounts of natural capital in the form of fuelwood for cooking and winter heating. While the possibility of substituting electricity for fuelwood exists, the costs of electricity and the paucity of local opportunities to convert human capital, via labor, into income preclude this move away from the use of natural capital for most households—a structural constraint. However, our analysis shows that a form of social

capital, weak ties, is often used to gain access to extralocal employment and that the income from this employment then displaces the use of local natural capital, a process of chain substitution.

In addition to providing a "demonstration of concept" for our proposed sociological approach to sustainability, our results also address two other issues in the literature. First, we have replicated in rural China a finding developed elsewhere—that among forms of social capital it is weak ties that matter most in finding opportunities to find employment (Garip, 2008; Pfeffer & Parra, 2009). We note that strong ties may produce weak ties, but in our research and that of others back to Granovetter (1973), it is weak ties that have the most impact. Our measures of social ties are retrospective and thus undoubtedly have some inaccuracies (Bernard et al., 1984; Marsden, 1990).

Second, we have shown that, at least in the context of the Wolong Nature Reserve, the effect of labor migration on deforestation comes from the ability to use increased household income to purchase a substitute for local natural capital. It is well understood that labor migration can have substantial environmental consequences (Aide & Grau, 2004; Bilsborrow, 2002; Bilsborrow & Ogendo, 1992; Rudel, Bates, & Machinguiashi, 2002), an issue first raised by Marx (Foster, 1999). But as de Sherbinin et al. (2008) emphasize, little empirical analysis has examined the environmental effects of remittances. Without in-depth understanding of how migration decisions are shaped by context and why they vary across individuals and households, it is hard to understand the dynamics and impacts of migration and ultimately the environmental consequences of migration (Walker, 2008). Our results also are consistent with some earlier findings on labor migration and deforestation that emphasize the loss of labor supply as the mechanism by which extralocal employment eases deforestation (Rudel & Roper, 1997; Tole, 1998). In the extensive macro-comparative work on deforestation and urbanization, findings remain mixed, with some analyses indicating that urbanization increases deforestation and others concluding it has a moderating effect (Clement, 2010; DeFries, Rudel, Uriarte, & Hansen, 2010; T. Dietz, Rosa, & York, 2010; Ehrhardt-Martinez, 1998, 1999; Jorgenson, Rice, & Clark, 2010; Marquart-Pyatt, 2004; Rudel, 2005; Shandra, Leckband, & London, 2009)-leading to calls for a further refinement of our theory of urbanization and environmental change (Clement, 2010; T. Dietz et al., 2010; Jorgenson, 2006). We believe that that our capital substitution approach may help with that extension of our theoretical thinking in ways that allow a welcome link between the macro-comparative literature and more micro analyses like ours.

The overall adverse effects of Chinese economic development are well- documented (Liu & Diamond, 2008), and by 2015 China is projected to have, after the United States, the secondlargest ecological footprint of any nation (T. Dietz, Rosa, & York, 2007). Policy efforts to ameliorate this impact and move China and other economies in transition toward a more sustainable path must be designed with sensitivity to local context to avoid perverse effects (Liu et al., 2007). The effects of weak ties in the Wolong Reserve communities suggest a relatively lowcost mechanism to encourage the substitution of income for use of local natural capital. In the reserve, it appears that access to extralocal labor markets is the key structural constraint on household strategies. Creating local labor markets that allow exchange of labor for income is difficult, and the ability to do so without violating the sustainability goals of the Nature Reserve may be limited. However, enhancing social capital by providing better information on and access to extralocal labor markets is a relatively low-cost policy option for government. In the case of Wolong, this could reduce the demand on fuelwood.

We emphasize that the sustainability effects of a shift from fuelwood to electricity are context specific. In summer, electricity in Wolong was supplied through five hydropower plants located inside the reserve. However, in winter, electricity was partly imported from outside of the reserve because electricity produced by hydropower plants within the reserve was reduced because of lower river flow. Electricity imported from outside of the reserve may be produced from hydropower

plants and/or from some nonrenewable sources (e.g., coal power plants), which may contribute to environmental consequences where the power is generated. Developing effective policies requires careful analysis of how those influenced by the policies will respond.

Finally, although we have emphasized the household and individual as units that deploy capital to enhance their well-being, a sociology of sustainability should not limit itself to the micro level. Part of the sociological tradition is to consider not only individuals and households as agents but also communities, social movements, formal organizations, government, and nations. Sociology could contribute fruitfully to our understanding of sustainability by examining the strategies used by these collective actors and the constraints they face in deploying the capital resources available to them.

# Appendix

# Estimated Effect of Labor Migration on Fuelwood Consumption (kg) Using General Linear Models

	Coefficient (SE	[Bootstrap SE]
Independent Variables	General Linear Model: Unweighted	General Linear Model: Average Effect
Migration	-1,647**** (467)	_I,827 <sup>∞∞</sup> * (4II) [242]
Household size	647**** (186)	626*** (181)
Senior	674 (473)	1,122* (451)
Nonmigration income	-131**** (29)	-126**** (25)
Land	7,232**** (1,583)	7,367**** (1,500)
Pigs	126 (114)	191 (102)
Gengda	-2,525**** (452)	-2,217**** (434)
Tie	126 (516)	110 (496)
Tie leader	-699 (527)	-770 (487)
Intercept	4,288**** (947)	3,710**** (991)
Adjusted R <sup>2</sup>	0.25	0.31

Note: *n* = 344.

 $p \le .05$ .  $p \le .01$ .  $p \le .01$ , two-tailed tests.

#### Acknowledgements

We thank Jinyan Huang, Shiqiang Zhou, Mingchong Liu, Jian Yang, Yingchun Tan, Xiaoping Zhou, and Hemin Zhang of the Wolong Nature Reserve Administration for their assistance and support with data collection and Zhiyun Ouyang of the Research Center for Eco-Environmental Sciences of the Chinese Academy of Sciences for the logistic support. We gratefully appreciate the helpful comments of Thomas K. Rudel of Rutgers University, Barbara Entwisle and Ashton Verdery of the University of North Carolina at Chapel Hill and two anonymous reviewers on an earlier version of this paper.

#### **Declaration of Conflicting Interests**

The author(s) declared no potential conflicts of interest with respect to the research, authorship, and/or publication of this article.

#### Funding

The author(s) disclosed the receipt of the following financial support for the research, authorship, and/or publication of this article: Financial support of this study was provided by the National Science

Foundation (Dynamics of Coupled Natural and Human Systems program and Partnership for International Research and Education Program), National Aeronautics and Space Administration (Land Use / Land Cover Change program and the Terrestrial Ecology and Biodiversity program), and AgBioResearch at Michigan State University.

#### Notes

- 1. A number of research traditions in sociology are directly relevant to understanding sustainability. The debate between ecological modernization theory and treadmill of production is fundamental to assessing the prospects for sustainability (Mol, 2010; Shwom, 2011; York, Rosa, & Dietz, 2010). The macrocomparative literature on the human drivers of environmental stress is also addressing fundamental sustainability questions (T. Dietz et al., 2010). A handful of studies have addressed the impacts of programs and policies on sustainability from a sociological perspective (Bowen & Zapata, 2009). But sociologists have not much addressed the core issues and debates within the sustainability literature nor directly engaged in those debates. Our goal is to show one entry point for sociological analysis.
- 2. Unfortunately, there are multiple terms for what we are calling *manufactured capital*, including *physical capital* and *financial capital*. For the micro-level analysis we conduct, distinctions among these terms and the attendant conceptualizations need not be explored, but this is clearly an area in need of theoretical development.
- 3. Here again, multiple terms have been deployed to describe the desirable outcome of the use of capital, including *wealth*, *utility*, *life satisfaction*, and *well-being*. Following the lead of the Millennium Ecosystem Assessment, we use the term *well-being* as the most encompassing formulation. As with the idea of manufactured capital, the differences are not consequential for our analysis but deserve further development in a sociological theory of sustainability.
- 4. The argument for the importance of four capitals—manufactured, natural, human, and social—seem to have first been articulated in a short essay by Serageldin and Steer (1994). Bebbington (1999) used five capitals, adding "cultural" as the basis for what has come to be known as the livelihoods approach to development. Our approach is very much parallel to the livelihoods approach in emphasizing the agency households deploy in gaining access to and making use of various forms of capital (Scoones, 2009). We have not included "cultural" capital in our framework as it has never been precisely defined, and in Bebbington's work, it is essentially a sense of identity or place and is clearly not fungible with the other forms of capital.
- 5. One way of enhancing well-being over the longer term is by deploying capital resources to enhance one's power and to use power to change the substitutability of one form of capital for another and thus their relative value. Because power differentials are not prominent in the context we examine here, we will not elaborate these linkages, but clearly the relationships among the four capitals and the role of agency and structure in shaping access to and use of them remain undertheorized and should be a key element of a sociology of sustainability. For example, Braverman's (1974) analysis of the deskilling of labor can be viewed as a strategic effort by those with control of manufactured capital to reduce the value of human capital and thus the cost of replacing human capital with manufactured capital.
- 6. In most labor markets, there are income rewards to human capital in the sense that individuals with more human capital tend to receive more income for their labor. However, as Wright (1979) demonstrated, the relationship between human capital and income depends on social class. Again, a sociology of sustainability could profitably explore the role of class in the use of manufactured, natural, human, and social capitals in the generation of well-being at both the micro and macro levels.
- 7. Fuelwood is not sold at the local market, and farmers in the reserve collect fuelwood mainly in winter for their own use in the following year.
- 8. Although the Wolong reserve administration has developed several policies to reduce fuelwood collection, monitoring and enforcement of these policies are a problem because the settlements and fuelwood collection are very geographically dispersed.

- 9. Migration also has the potential to introduce new ideas and norms into the community. Thus, labor migrants might introduce a preference for "modern" energy sources such as electricity over traditional sources such as wood. However, field experience indicates that the preference for electricity is already widespread among those living in the reserve, so while "cultural remittance" may be important in many circumstances (Salafsky & Margoluis, 1999), it is not a major factor here.
- 10. At the time of the study 1 US = 8.3 yuan.

#### References

- Aide, T. M., & Grau, H. R. (2004). Ecology: Globalization, migration, and Latin American ecosystems. Science, 305, 1915-1916.
- Airola, J. (2007). The use of remittance income in Mexico. International Migration Review, 41, 850-859.
- An, L., Linderman, M., Qi, J., Shortridge, A., & Liu, J. (2005). Exploring complexity in a human-environment system: An agent-based spatial model for multidisciplinary and multiscale integration. *Annals of the Association of American Geographers*, 95(1), 54-79.
- An, L., Liu, J., Ouyang, Z., Linderman, M., Zhou, S., & Zhang, H. (2001). Simulating demographic and socioeconomic processes on household level and implications for giant panda habitats. *Ecological Modelling*, 140(1-2), 31-49.
- An, L., Lupi, F., Liu, J., Linderman, M. A., & Huang, J. (2002). Modeling the choice to switch from fuelwood to electricity Implications for giant panda habitat conservation. *Ecological Economics*, 42(3), 445-457.
- Angrist, J. D., & Evans, W. N. (1998). Children and their parents' labor supply: Evidence from exogenous variation in family size. *American Economic Review*, 88, 450-477.
- Arrow, K., Dasgupta, P., Gouldner, L., Daily, G. C., Ehrlich, P. R., Heal, G., . . . Walker, B. (2004). Are we consuming too much? *Journal of Economic Perspectives*, 18, 147-172.
- Bearer, S., Linderman, M., Huang, J. Y., An, L., He, G. M., & Liu, J. G. (2008). Effects of fuelwood collection and timber harvesting on giant panda habitat use. *Biological Conservation*, 141(2), 385-393.
- Bebbington, A. (1999). Capitals and capabilities: A framework for analyzing peasant viability, rural livelihoods and poverty. *World Development*, 27, 2021-2044.
- Becker, C. D., & Ostrom, E. (1995). Human ecology and resource sustainability: The importance of institutional diversity. *Annual Review of Ecology and Systematics*, 26, 113-133.
- Becker, G. S. (1985). Human capital, effort, and the sexual division of labor. Journal of Labor Economics, 3(1), S33-S58.
- Bernard, H. R., Killworth, P., Kronenfeld, D., & Sailer, L. (1984). The problem of informant accuracy: The validity of retrospective data. *Annual Review of Anthropology*, 13, 495-517.
- Bian, Y. (1997). Bringing strong ties back in: Indirect ties, network bridges, and job searches in China. American Sociological Review, 62, 366-385.
- Bilsborrow, R. E. (2002). Migration, population change, and the rural environment. Environmental Change & Security Project Report, 8, 69-94.
- Bilsborrow, R. E., & Ogendo, H. (1992). Population-driven changes in land-use in developing countries. *Ambio*, 21(1), 37-45.
- Blühdorn, I. (2007). Sustaining the unsustainable: Symbolic politics and the politics of simulation. Environmental Politics, 16, 251-275.
- Blühdorn, I., & Welsh, I. (2007). Eco-politics beyond the paradigm of sustainability: A conceptual framework and research agenda. *Environmental Politics*, 16, 185-205.
- Bourdieu, P. (1986). Forms of capital. Westport, CT: Greenwood Press.
- Bowen, S., & Zapata, A. V. (2009). Geographical indications, terroir, and socioeconomic and ecological sustainability: The case of tequila. *Journal of Rural Studies*, 25, 108-119.
- Braverman, H. (1974). Labor and monopoly capital. New York, NY: Monthly Review Press.
- Brewer, D. D. (2000). Forgetting in the recall-based elicitation of personal and social networks. Social Networks, 22(1), 29-43.

- Chen, X. D., Lupi, F., He, G. M., & Liu, J. G. (2009). Linking social norms to efficient conservation investment in payments for ecosystem services. *Proceedings of the National Academy of Sciences of the United States of America*, 106(28), 11812-11817.
- Chen, X. D., Peterson, M. N., Hull, V., Lu, C. T., Lee, G. D., Hong, D. Y., et al. (2011). Effects of attitudinal and sociodemographic factors on pro-environmental behaviour in urban China. *Environmental Conservation*, 38(1), 45-52.
- Clark, W. C., & Dickson, N. M. (2003). Sustainability science: The emerging research program. Proceedings of the National Academy of Sciences of the United States of America, 100, 8059-8061.
- Clement, M. T. (2010). Urbanization and the natural environment: An environmental sociological review and synthesis. Organization & Environment, 23, 291-314.
- Coleman, J. S. (1990). Foundations of social theory. Cambridge, MA: Harvard University Press.
- Costanza, R., dArge, R., deGroot, R., Farber, S., Grasso, M., Hannon, B., & van den Belt, M. (1997). The value of the world's ecosystem services and natural capital. *Nature*, 387, 253-260.
- Daily, G. C., Soderqvist, T., Aniyar, S., Arrow, K., Dasgupta, P., Ehrlich, P. R., . . . Walker, B. (2000). Ecology: The value of nature and the nature of value. *Science*, 289, 395-396.
- Daly, H. E., & Cobb, J. B., Jr. (1989). For the common good: Redirecting the economy toward community, the environment and a sustainable future. Boston, MA: Beacon Press.
- Dasgupta, P. (2010). The place of nature in economic development. In D. Rodrik & M. Rosenzweig (Eds.), Handbook of development economics (Vol. 5, pp. 2371-2463). Amsterdam, Netherlands: North Holland.
- DeFries, R. S., Rudel, T., Uriarte, M., & Hansen, M. (2010). Deforestation driven by urban population growth and agricultural trade in the twenty-first century. *Nature Geoscience*, 3, 178-181.
- De Jong, G. F. (2000). Expectations, gender, and norms in migration decision-making. *Population Studies:* A Journal of Demography, 54, 307-319.
- de Sherbinin, A., VanWey, L. K., McSweeney, K., Aggarwal, R., Barbieri, A., Henry, S., . . . Walker, R. (2008). Rural household demographics, livelihoods and the environment. *Global Environmental Change: Human and Policy Dimensions*, 18(1), 38-53.
- Dietz, S., & Neumayer, E. (2007). Weak and strong sustainability in the SEEA: Concepts and measurement. *Ecological Economics*, 61, 617-626.
- Dietz, T., Rosa, E. A., & York, R. (2007). Driving the human ecological footprint. Frontiers in Ecology and Environment, 5(1), 13-18.
- Dietz, T., Rosa, E. A., & York, R. (2009). Environmentally efficient well-being: Rethinking sustainability as the relationship between human well-being and environmental impacts. *Human Ecology Review*, 16, 114-123.
- Dietz, T., Rosa, E. A., & York, R. (2010). Human driving forces of global change: Examining current theories. In E. A. Rosa, A. Diekmann, T. Dietz, & C. Jaeger (Eds.), *Threats to sustainability: Understanding human footprints on the global environment* (pp. 83-132). Cambridge: MIT Press.
- Dietz, T., Rosa, E. A., & York, R. (2012). Environmentally efficient well-being: Is there a Kuznets Curve? Journal of Applied Geography, 32, 21-28.
- Economy, E. C. (2004). The river runs black: The environmental challenge to China's future. Ithaca, NY: Cornell University Press.
- Efron, B., & Tibshirani, R. J. (1993). An introduction to the bootstrap. New York, NY: Chapman & Hall.
- Ehrhardt-Martinez, K. (1998). Social determinants of deforestation in developing countries: A crossnational study. Social Forces, 77, 567-586.
- Ehrhardt-Martinez, K. (1999). Social determinants of deforestation in developing countries: A crossnational study. Social Forces, 78, 860-861.
- Fan, C. C. (2003). Rural-urban migration and gender division of labor in transitional China. International Journal of Urban and Regional Research, 27(1), 24-47.
- Feld, S. L., & Carter, W. C. (2002). Detecting measurement bias in respondent reports of personal networks. Social Networks, 24, 365-383.
- Fernandez, R. M., Castilla, E. J., & Moore, P. (2000). Social capital at work: Networks and employment at a phone center. *American Journal of Sociology*, 105, 1288-1356.

- Flora, C. B., & Flora, J. L. (2008). *Rural communities: Legacy and change* (3rd ed.). Boulder, CO: Westview Press.
- Foster, J. B. (1999). Marx's theory of metabolic rift: Classical foundations for environmental sociology. *American Journal of Sociology*, 105, 366-405.
- Garip, F. (2008). Social capital and migration: How do similar resources lead to divergent outcomes? Demography, 45, 591-617.
- Goldstein, A., White, M., & Goldstein, S. (1997). Migration, fertility, and state policy in Hubei Province, China. *Demography*, 34, 481-491.
- Granovetter, M. (1973). Strength of weak ties. American Journal of Sociology, 78, 1360-1380.
- Granovetter, M. (1995). Getting a job: A study of contacts and careers (2nd ed.). Chicago, IL: University of Chicago Press.
- He, G. M., Chen, X. D., Beaer, S., Colunga, M., Mertig, A., An, L., et al. (2009). Spatial and temporal patterns of fuelwood collection in Wolong Nature Reserve: Implications for panda conservation. *Land-scape and Urban Planning*, 92(1), 1-9.
- Heckman, J. J. (2005). The scientific model of causality. Sociological Methodology, 35, 1-97.
- Henry, A. D. (2009). The challenge of learning for sustainability: A prolegomenon to theory. *Human Ecology Review*, 16, 131-140.
- Hirano, K., & Imbens, G. W. (2002). Estimation of causal effects using propensity score weighting: An application to data on right heart catheterization. *Health Services and Outcomes Research Methodology*, 2, 259-278.
- Hirano, K., Imbens, G. W., & Ridder, G. (2003). Efficient estimation of average treatment effects using the estimated propensity score. *Econometrica*, 71, 1161-1189.
- Hubacek, K., & van den Bergh, J. (2006). Changing concepts of 'land' in economic theory: From single to multi-disciplinary approaches. *Ecological Economics*, 56(1), 5-27.
- Hugo, G. (1998). The demographic underpinnings of current and future international migration in Asia. Asian and Pacific Migration Journal, 7(1), 1-25.
- International Union for the Conservation of Nature. (1980). *World conservation strategy*. Gland, Switzerland: Author.
- Jorgenson, A. K. (2006). Unequal ecological exchange and environmental degradation: A theoretical proposition and cross-national study of deforestation, 1990-2000. *Rural Sociology*, 71, 685-712.
- Jorgenson, A. K., Rice, J., & Clark, B. (2010). Cities, slums, and energy consumption in less developed countries, 1990 to 2005. Organization & Environment, 23, 189-204.
- Kates, R. W., Clark, W. C., Corell, R., Hall, J. M., Jaeger, C., Lowe, I., . . . Svedin, U. (2001). Sustainability science. Science, 292, 641-642.
- Knight, K. W., & Rosa, E. A. (2011). The environmental efficiency of well-being: A cross-national analysis. Social Science Research, 40, 931-949.
- Koc, I., & Onan, I. (2004). International migrants' remittances and welfare status of the left-behind families in Turkey. *International Migration Review*, 38, 78-112.
- Korinek, K., Entwisle, B., & Jampaklay, A. (2005). Through thick and thin: Layers of social ties and urban settlement among Thai migrants. *American Sociological Review*, 70, 779-800.
- Li, H. Z., & Zahniser, S. (2002). The determinants of temporary rural-to-urban migration in China. Urban Studies, 39, 2219-2235.
- Liang, Z. (2001). The age of migration in China. Population and Development Review, 27, 499-524.
- Lin, N. (2001). Social capital: A theory of social structure and action. New York, NY: Cambridge University Press.
- Lin, N., Ensel, W. M., & Vaughn, J. C. (1981). Social resources and strength of ties: Structural factors in occupational-status attainment. *American Sociological Review*, 46, 393-403.
- Liu, J. G. (2010). China's road to sustainability. Science, 328(5974), 50-50.
- Liu, J. G., & Diamond, J. (2005). China's environment in a globalizing world. Nature, 435, 1179-1186.
- Liu, J. G., & Diamond, J. (2008). Revolutionizing China's environmental protection. Science, 319(5859), 37-38.

- Liu, J. G., Dietz, T., Carpenter, S. R., Alberti, M., Folke, C., Moran, E., . . . Taylor, W. W. (2007). Complexity of coupled human and natural systems. *Science*, *317*, 1513-1516..
- Liu, J. G., Linderman, M., Ouyang, Z. Y., An, L., Yang, J., & Zhang, H. M. (2001). Ecological degradation in protected areas: The case of Wolong nature reserve for giant pandas. *Science*, 292, 98-101.
- Liu, J. G., Ouyang, Z. Y., Tan, Y. C., Yang, J., & Zhang, H. M. (1999). Changes in human population structure: Implications for biodiversity conservation. *Population and Environment*, 21(1), 45-58.
- Liu, J. G., & Raven, P. H. (2010). China's environmental challenges and implications for the world. *Critical Reviews in Environmental Science and Technology*, 40(9-10), 823-851.
- Marquart-Pyatt, S. (2004). A cross-national investigation of deforestation, debt, state fiscal capacity, and the environmental Kuznets Curve. *International Journal of Sociology*, 34(1), 33-51.
- Marsden, P. V. (1990). Network data and measurement. Annual Review of Sociology, 16, 435-463.
- Massey, D. S. (1990). Social structure, household strategies, and the cumulative causation of migration. *Population Index*, 56(1), 3-26.
- Massey, D. S., & Espinosa, K. E. (1997). What's driving Mexico-US migration? A theoretical, empirical, and policy analysis. *American Journal of Sociology*, 102, 939-999.
- Mol, A. P. J. (2010). Ecological modernization as as social theory of environmental reform. In M. R. Redclift & G. Woodgate (Eds.), *The international handbook of environmental sociology* (2nd ed., pp. 63-76). Cheltenham, England: Edward Elgar.
- Morgan, S. L., & Harding, D. J. (2006). Matching estimators of causal effects—Prospects and pitfalls in theory and practice. *Sociological Methods & Research*, 35(1), 3-60.
- Neumayer, E. (2010). Weak versus strong sustainability: Exploring the limits of two opposing paradigms (3rd ed.). Cheltenham, England: Edward Elgar.
- Neyer, F. J. (1997). Free recall or recognition in collecting egocentered networks: The role of survey techniques. *Journal of Social and Personal Relationships*, 14, 305-316.
- Norton, B. G. (2005). *Sustainability: A philosophy of adaptive ecosystem management*. New York, NY: Oxford University Press.
- Palloni, A., Massey, D. S., Ceballos, M., Espinosa, K., & Spittel, M. (2001). Social capital and international migration: A test using information on family networks. *American Journal of Sociology*, 106, 1262-1298.
- Pfeffer, M. J., & Parra, P. A. (2009). Strong ties, weak ties, and human capital: Latino immigrant employment outside the enclave. *Rural Sociology*, 74, 241-269.
- Portes, A. (1998). Social capital: Its origins and applications in modern sociology. Annual Review of Sociology, 24, 1-24.
- Robins, J. M., & Rotnitzky, A. (1995). Semiparametric efficiency in multivariate regression models with missing data. *Journal of the American Statistical Association*, 90, 122-129.
- Rockwood, L. L., Stewart, R. E., & Dietz, T. (Eds.). (2008). Foundations of environmental sustainability: The coevolution of science and policy. Oxford, England: Oxford University Press.
- Rosenbaum, P. R., & Rubin, D. B. (1983). The central role of the propensity score in observational studies for causal effects. *Biometrika*, 70, 41-55.
- Rudel, T., & Roper, J. (1997). The paths to rain forest destruction: Crossnational patterns of tropical deforestation, 1975-90. World Development, 25(1), 53-65.
- Rudel, T. K. (2005). Tropical forests: Regional paths of destruction and regeneration in the late twentieth century. New York, NY: Columbia University Press.
- Rudel, T. K., Bates, D., & Machinguiashi, R. (2002). A tropical forest transition? Agricultural change, outmigration, and secondary forests in the Ecuadorian Amazon. *Annals of the Association of American Geographers*, 92(1), 87-102.
- Salafsky, N., & Margoluis, R. (1999). Threat reduction assessment: A practical and cost-effective approach to evaluating conservation and development projects. *Conservation Biology*, 13, 830-841.
- Scoones, I. (2009). Livelihoods perspectives and rural development. Journal of Peasant Studies, 36, 171-196.
- Serageldin, I., & Steer, A. (1994). Expanding the capital stock. In I. Serageldin & A. Steer (Eds.), Making development sustainable: From concepts to action (pp 30-32). Washington, DC: World Bank.

- Shadish, W. R., Cook, T. D., & Campbell, D. T. (2002). Experimental and quasi-experimental designs for generalized causal inference. Boston, MA: Houghton Mifflin.
- Shandra, J. M., Leckband, C., & London, B. (2009). Ecologically unequal exchange and deforestation: A cross-national analysis of forestry export flows. Organization & Environment, 22, 293-310.
- Shwom, R. L. (2011). A middle range theorization of energy politics: The U.S. struggle for energy efficient appliances. *Environmental Politics*, 20, 705-726.
- Solow, R. M. (1993). Sustainability: An economist's perspective. In N. S. Dorfman & R. Dorfman (Eds.), Economics of the environment: Selected readings (pp. 179-187). New York, NY: Norton.
- Tole, L. (1998). Sources of deforestation in tropical developing countries. *Environmental Manage*ment, 22(1), 19-33.
- United Nations. (2004). World urbanization prospects: The 2003 revision. New York, NY: Author.
- U.S. National Research Council. (1999). Our common journey: A transition toward sustainability. Washington, DC: National Academies Press.
- Viña, A., Bearer, S., Chen, X. D., He, G. M., Linderman, M., An, L., . . . Liu, J. G. (2007). Temporal changes in giant panda habitat connectivity across boundaries of Wolong Nature Reserve, China. *Ecological Applications*, 17, 1019-1030.

Walker, R. (2008). Forest transition: Without complexity, without scale. Professional Geographer, 60(1), 136-140.

- Wilson, T. D. (1998). Weak ties, strong ties: Network principles in Mexican migration. *Human Organiza*tion, 57, 394-403.
- Winship, C., & Morgan, S. L. (1999). The estimation of causal effects from observational data. Annual Review of Sociology, 25, 659-706.

Wooldridge, J. M. (2002). Econometric analysis of cross section and panel data. Cambridge: MIT Press.

- World Commission on Environment and Development. (1987). Our common future. Oxford, England: Oxford University Press.
- Wright, E. O. (1979). Class structure and income determination. New York, NY: Academic Press.
- Yakubovich, V. (2005). Weak ties, information, and influence: How workers find jobs in a local Russian labor market. *American Sociological Review*, 70, 408-421.
- Yang, X. S. (2000). Determinants of migration intentions in Hubei province, China: Individual versus family migration. *Environment and Planning A*, 32, 769-787.
- York, R., Rosa, E. A., & Dietz, T. (2010). Ecological modernization theory: Theoretical and empirical challenges. In M. R. Redclift & G. Woodgate (Eds.), *The international handbook of environmental sociol*ogy (2nd ed., pp. 77-90). Cheltenham, England: Edward Elgar.
- Zhang, X., & Li, G. (2003). Does guanxi matter to nonfarm employment? Journal of Comparative Economics, 31, 315-331.

#### Bios

Xiaodong Chen is an assistant professor of geography at University of North Carolina at Chapel Hill. His research interests include human-environment interactions, systems modeling and simulation, and environmental policy.

**Kenneth A. Frank** is a professor of education at Michigan State University. His research interests include social networks, social structures of organizations, and causal inference.

**Thomas Dietz** is a professor of sociology, environmental science and policy, and animal studies and assistant vice president for environmental research at Michigan State University. His research interests include anthropogenic drivers of environmental change, environmental values, and the integration of science and democratic deliberation in environmental policy.

Jianguo Liu is University Distinguished Professor, Rachel Carson Chair in Sustainability, and director of the Center for Systems Integration and Sustainability at Michigan State University. His research interests include coupled human and natural systems, sustainability science, and integration of ecology with social sciences.